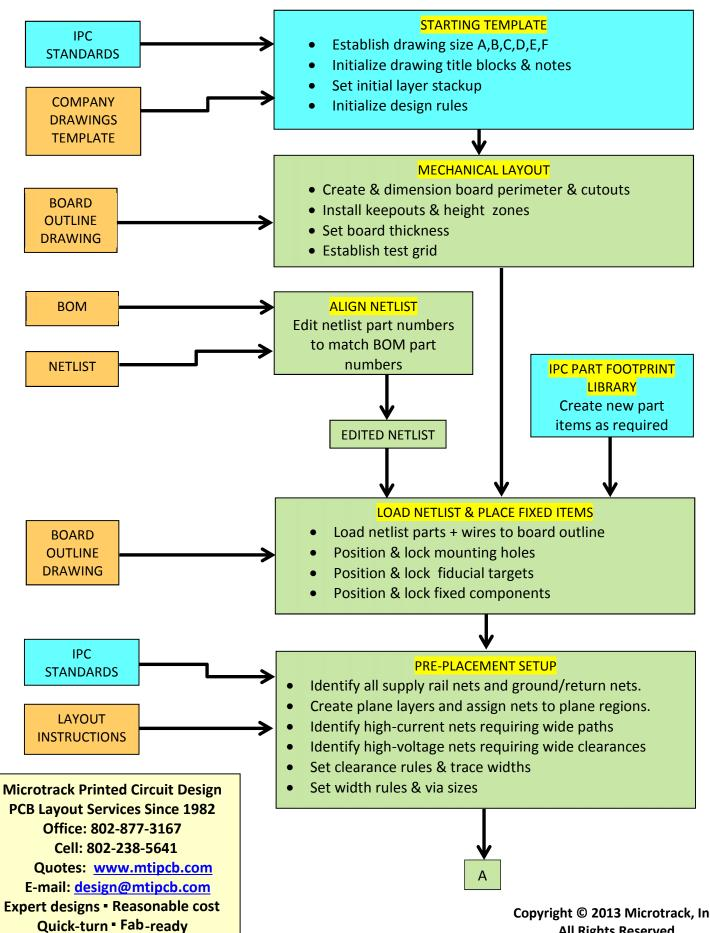
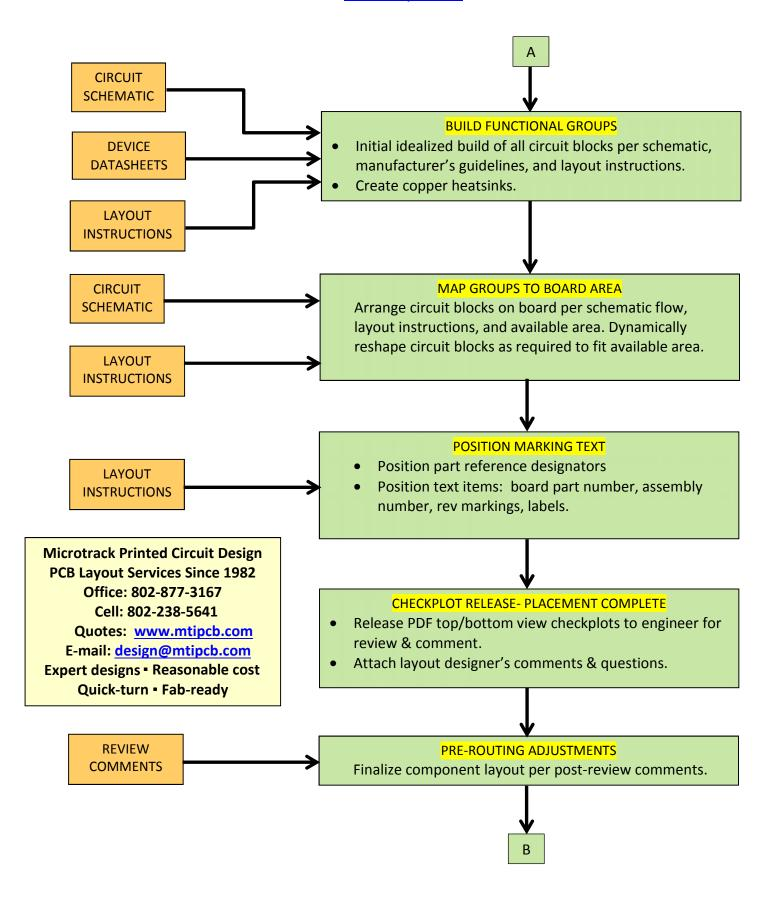
www.mtipcb.com

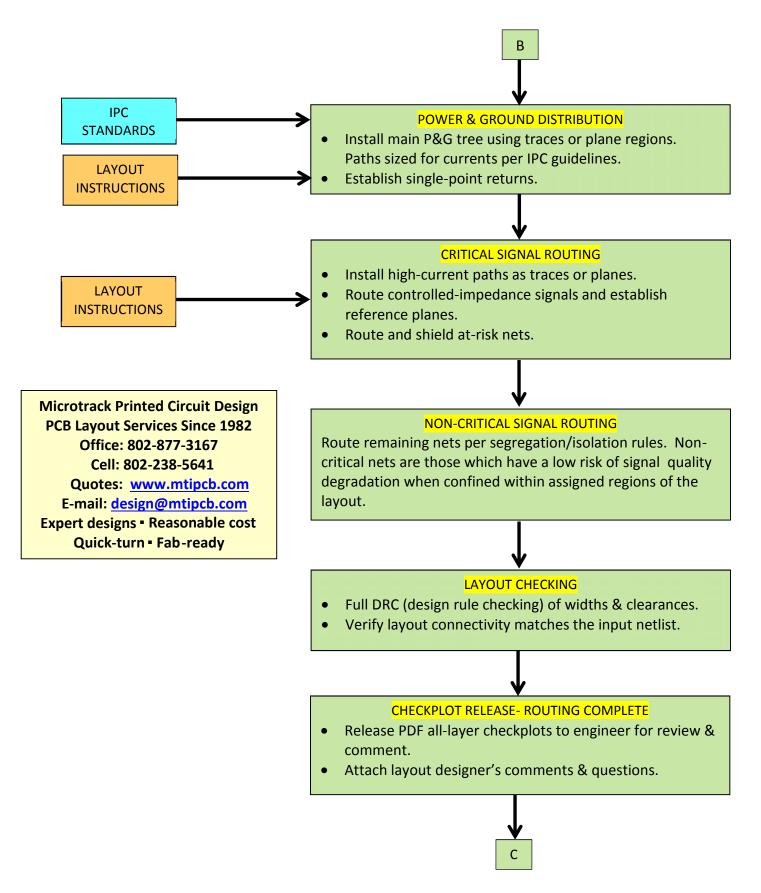


Copyright © 2013 Microtrack, Inc. **All Rights Reserved**

www.mtipcb.com



www.mtipcb.com



www.mtipcb.com

Microtrack Printed Circuit Design PCB Layout Services Since 1982 Office: 802-877-3167 Cell: 802-238-5641

Quotes: www.mtipcb.com
E-mail: design@mtipcb.com
Expert designs • Reasonable cost
Quick-turn • Fab-ready



FABRICATION & ASSEMBLY DRAWINGS

Complete all drawing details & release PDFs to engineer for review & comment.



- Revise layout per review comments as required.
- Revise drawings as required.
- Perform component renumbering if ordered.
- Designer & Engineer sign-off approval.



FINAL CHECKING

- Full DRC (design rule checking) of widths & clearances.
- Verify layout connectivity matches the input netlist.



GENERATE OUTPUTS

- Final PDF checkplot set, all layers.
- Final Fab & Assembly drawings
- Gerber artwork files, all layers
- Drill files
- Test reports & netlist file
- Centroids file
- Readme file
- CAD database files



PACKAGE & SHIP

- Combine input and output folders into single zip
- Forward to engineer