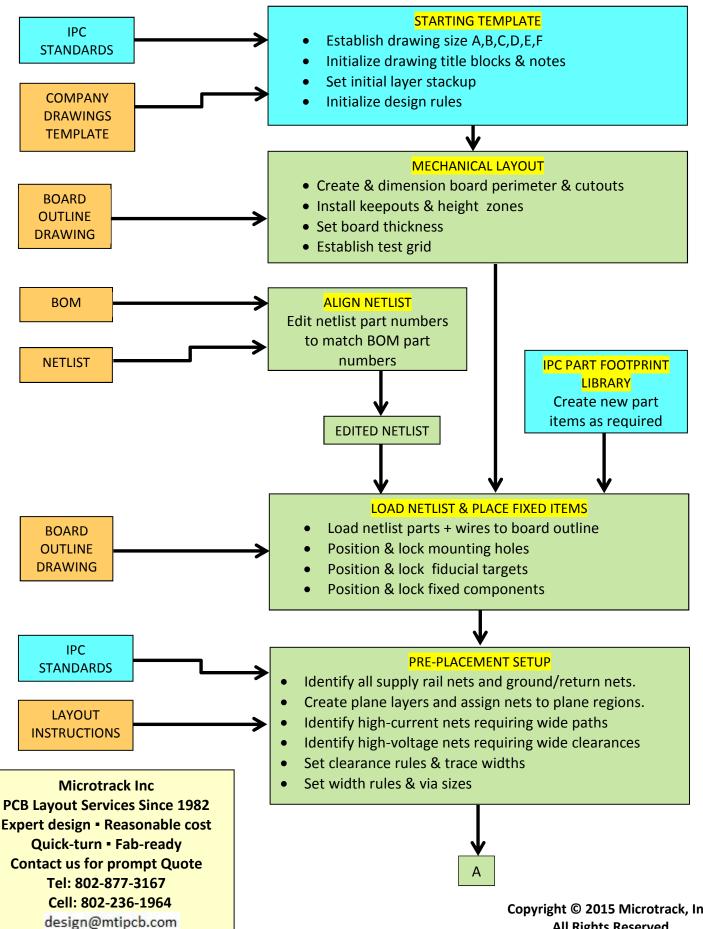
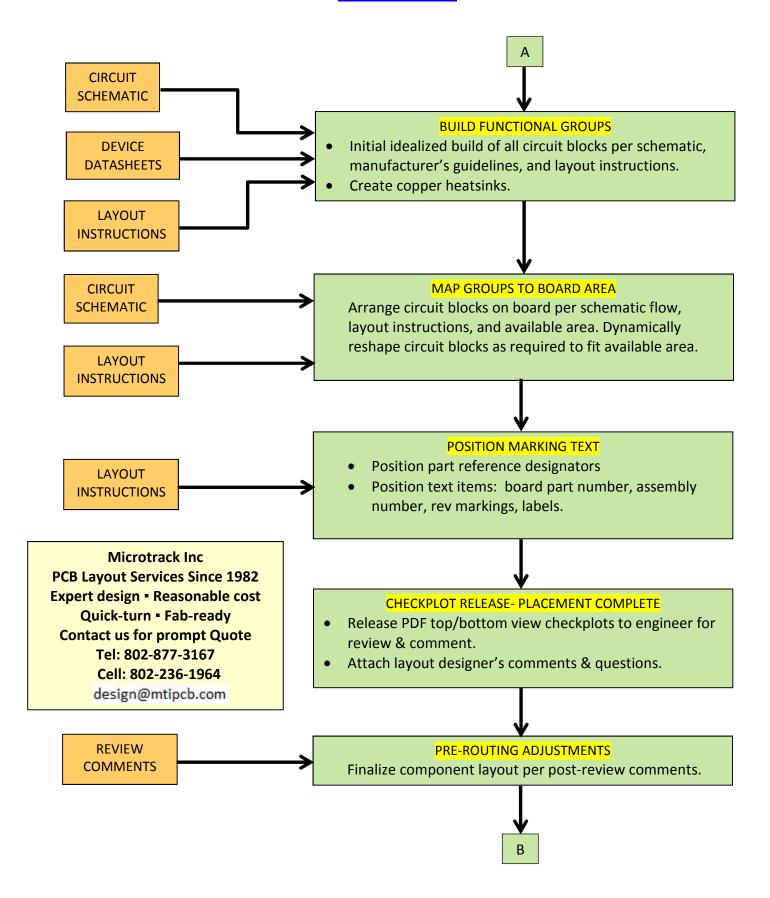
www.mtipcb.com

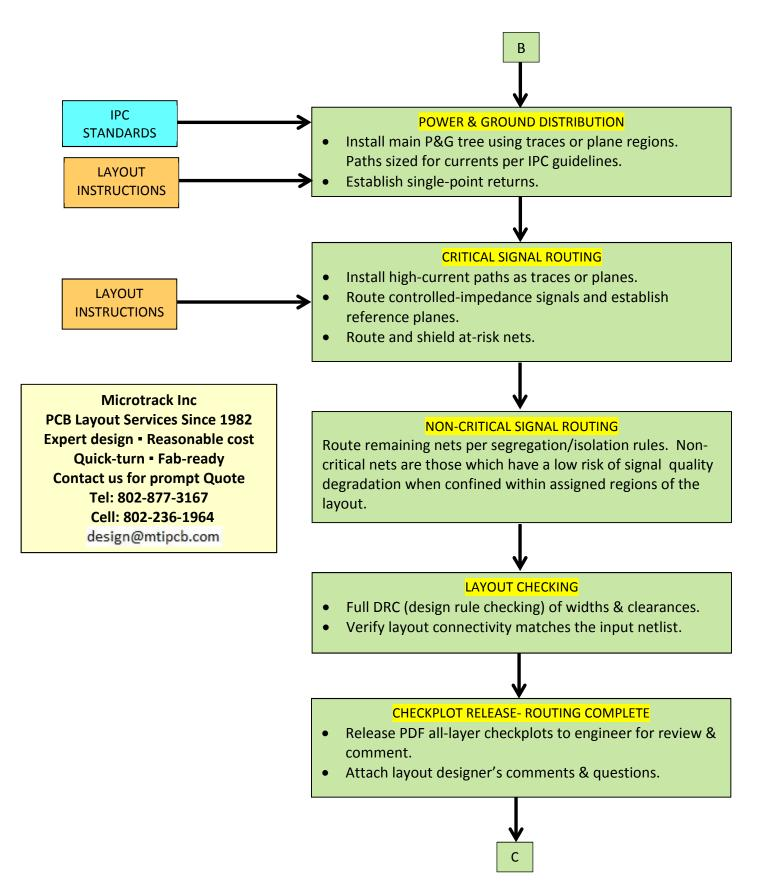


Copyright © 2015 Microtrack, Inc. **All Rights Reserved** 

www.mtipcb.com



www.mtipcb.com



www.mtipcb.com

Microtrack Inc
PCB Layout Services Since 1982
Expert design • Reasonable cost
Quick-turn • Fab-ready
Contact us for prompt Quote
Tel: 802-877-3167
Cell: 802-236-1964

design@mtipcb.com



#### **FABRICATION & ASSEMBLY DRAWINGS**

Complete all drawing details & release PDFs to engineer for review & comment.



- Revise layout per review comments as required.
- Revise drawings as required.
- Perform component renumbering if ordered.
- Designer & Engineer sign-off approval.

### **FINAL CHECKING**

- Full DRC (design rule checking) of widths & clearances.
- Verify layout connectivity matches the input netlist.

#### **GENERATE OUTPUTS**

- Final PDF checkplot set, all layers.
- Final Fab & Assembly drawings
- Gerber artwork files, all layers
- Drill files
- Test reports & netlist file
- Centroids file
- Readme file
- CAD database files



### **PACKAGE & SHIP**

- Combine input and output folders into single zip
- Forward to engineer